



#### **Goldman Sachs Bus Tour**

**23 September 2022** 


### Disclaimer and safe harbor

- This presentation includes only summary information and does not purport to be comprehensive. Forward-looking statements, targets and estimates contained herein are for illustrative purposes only and are based on management's current views and assumptions. Such statements involve known and unknown risks and uncertainties that may cause actual results, performance or events to differ materially from those anticipated in the summary information. Actual results may depart significantly from these targets given the occurrence of certain risks and uncertainties, notably given that a new medicine can appear to be promising at a preparatory stage of development or after clinical trials but never be launched on the market or be launched on the market but fail to sell notably for regulatory or competitive reasons. Ipsen must deal with or may have to deal with competition from generic medicines that may result in market-share losses, which could affect its level of growth in sales or profitability. The Company expressly disclaims any obligation or undertaking to update or revise any forward-looking statements, targets or estimates contained in this presentation to reflect any change in events, conditions, assumptions or circumstances on which any such statements are based, unless so required by applicable law.
- All medicine names listed in this document are either licensed to Ipsen or are registered trademarks of Ipsen or its partners.
- The implementation of the strategy has to be submitted to the relevant staff representation authorities in each country concerned, in compliance with the specific procedures, terms and conditions set forth by each national legislation.
- In those countries in which public or private-health cover is provided, Ipsen is dependent on prices set for medicines, pricing and reimbursement-regime reforms and is vulnerable to the potential withdrawal of certain medicines from the list of reimbursable medicines by governments, and the relevant regulatory authorities in its locations. In light of recent economic impacts caused by, for example, the COVID-19 pandemic, there could be increased pressure on the pharmaceutical industry to lower medicine prices.
- Ipsen operates in certain geographical regions whose governmental finances, local currencies or inflation rates could erode the local competitiveness of Ipsen's medicines relative to competitors operating in local currency, and/or could be detrimental to Ipsen's margins in those regions where Ipsen's sales are billed in local currencies.
- In a number of countries, Ipsen markets its medicines via distributors or agents; some of these partners' financial strengths could be impacted by changing economic or market conditions, potentially subjecting Ipsen to difficulties in recovering its receivables. Furthermore, in certain countries whose financial equilibrium is threatened by changing economic or market conditions, and where Ipsen sells its medicines directly to hospitals, Ipsen could be forced to lengthen its payment terms or could experience difficulties in recovering its receivables in full.
- Ipsen also faces various risks and uncertainties inherent to its activities identified under the caption 'Risk Factors' in the Company's <u>Universal Registration Document</u>.
- All of the above risks could affect Ipsen's future ability to achieve its financial targets, which were set assuming reasonable macroeconomic conditions based on the information available today.



## The Ipsen strategy

**Maximize**brands



**Drive** efficiencies





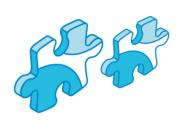
Strengthen pipeline



Focus on culture



## The Ipsen investment case



Strong
Specialty Care
franchise

Opportunities for further growth across the three therapeutic areas



Geographical footprint

A well-balanced and expanding presence around the world



Advancing R&D pipeline

A good mix of new molecules and lifecycle management



Externalinnovation strategy

Seven transactions completed in 2021; further deals in 2022



Sound financial structure and strong cash generation

€2.2bn of firepower¹ for external innovation

Free cash flow of €800m in 2021



### H1 2022: headlines

Successfully executing our strategy

Strong financial results<sup>1</sup>

Total-sales growth: +10.5% at CER

Core operating margin: 39.6%, +2% pts<sup>2</sup>

Continuing the replenishment of the portfolio & pipeline

Acquisition of Epizyme: expanding the portfolio and pipeline in oncology

**Delivering on divestment of CHC** 

Closed: July 2022

Full-year guidance upgraded

Total-sales and core operating margin



## Strong performances from key growth platforms of +19.5%









€212m +25.4% €242m +15.5% €265m +15.9% €83m +30.4%

- Strong volume uptakes in RCC
- Launches of the combo in 1L RCC

- Strong
   performance
   across Ax and Tx
- Supply phasing in Ax impacted by capacity increase

- Share gains in Europe and RoW
- Slower growth in China: ongoing pandemic impact

- Further share gains in the U.S.
- Increased sales to ex-U.S. partner



## Somatuline: sales growth of +1.1% to €600m



A robust performance; increasing levels of competitive activity

NORTH AMERICA	EUROPE	REST OF WORLD
€332m -0.1%	€207m -4.0%	€61m +33.7%
<ul> <li>Demand growth driven by market-share gains in the U.S.</li> <li>Limited volumes from lanreotide competition</li> <li>Pricing adversely impacted by increasing commercial rebates and channel mix</li> </ul>	<ul> <li>Continued market-share gains in markets with no generic competition</li> <li>Effects from the launch of generic lanreotide on volumes and/or pricing</li> </ul>	<ul> <li>Strong performances in all geographies</li> <li>Solid volume growth</li> <li>Some favorable phasing in Russia and Japan</li> </ul>



## **Expanding the portfolio and pipeline**

### Acquisition of Epizyme





#### **Tazverik**

- U.S. on-market compound with good patent life leveraging Ipsen's existing in-market presence
- Compelling clinical data at ASCO with potential for new indications
- \$150-250m sales based on current indication and \$800m of peak sales upon anticipated regulatory approval in 2L+ FL

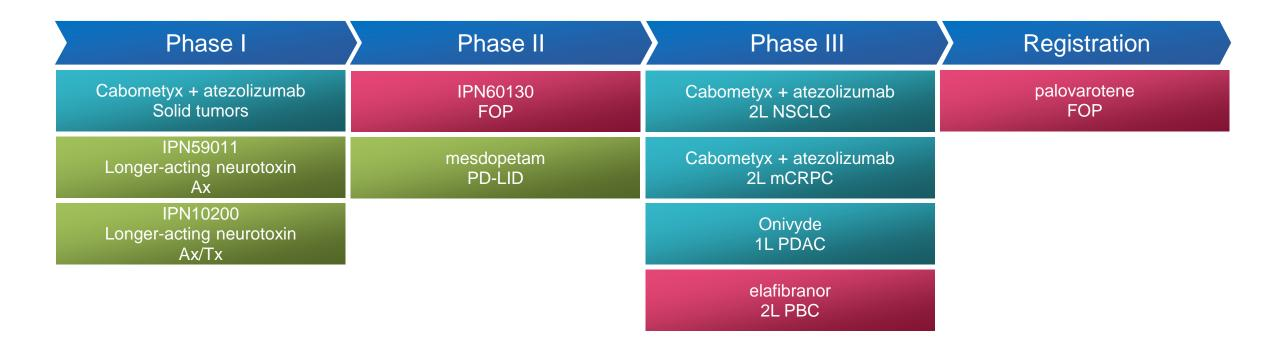
#### Other clinical & pre-clinical assets

- First-in-class oral SETD2 inhibitor and portfolio of preclinical programs focused on epigenetic targets
- Complementing preclinical pipeline

**Accelerating growth: focus on fast integration preparation** 



## Building a high-value sustainable pipeline








Information shown as at the end of H1 2022. **FOP**: fibrodysplasia ossificans progressiva; **PD-LID**: Parkinson's disease - levodopa-induced dyskinesia; **NSCLC**: non-small cell lung cancer; **mCRPC**: metastatic castration-resistant prostate cancer; **PDAC**: pancreatic ductal adenocarcinoma; **PBC**: primary biliary cholangitis.

## Pipeline: next milestones



#### H2 2022

Cabometyx + atezolizumab: 2L NSCLC	Phase III data readout
Onivyde: 1L PDAC	Phase III data readout
mesdopetam: PD-LID	Phase IIb data readout
palovarotene: FOP	regulatory decision - U.S.

#### 2023

Cabometyx + atezolizumab: 2L mCRPC	Phase III data readout
elafibranor: 2L PBC	Phase III data readout
palovarotene: FOP	regulatory decision - E.U.



## GENERATION IPSEN

FOR POSITIVE CHANGE

#### **Environment**



20%
Carbon emissions
decline vs. H1 2021

7%
Additional greenhousegas emissions reduction
Through the decline of fossil-fuel usage

#### **Patients**



# Ukraine Patient support and donations

- €1.5m donation to the Red Cross and Tulipe
- Medicine donations

## Access to healthcare

- Access programs in geographies with underserved patients
- Donations to International Health Partners

#### **People**



45%
Women leaders in the Global Leadership Team

21 countries
Employer of choice

#### Governance



Anti-bribery certification ISO 37001



## H1 2022 financial highlights

Total sales	€1,434m	+10.5%1
Core operating income	€568m	+21.8%
Core operating margin <sup>2</sup>	39.6%	+2.1 pts
Core EPS <sup>3</sup>	€5.06	+20.4%
Free cash flow	€339m	+17.3%



Total-sales growth is at constant exchange rates; all other growth rates are at actual exchange rates.
 As a ratio of core operating income to total sales.
 Fully-diluted earnings per share

## Core P&L: leveraging strong sales growth

€m	H1 2022	H1 2021	% change
Total Sales	1,433.7	1,244.5	15.2%
Other revenue	64.2	51.9	23.8%
Cost of goods sold	(242.1)	(203.5)	18.9%
Gross Profit	1,255.9	1,092.8	14.9%
% of total sales	87.6%	87.8%	-0.2 pts
R&D expenses	(207.2)	(205.1)	1.0%
% of total sales	14.5%	16.5%	-2.0 pts
SG&A expenses	(487.3)	(428.1)	13.8%
% of total sales	34.0%	34.4%	-0.4 pts
Other operating income and expenses	6.5	6.7	-1.8%
Core Operating Income	568.0	466.3	21.8%
% of total sales	39.6%	37.5%	2.1 pts

#### **Total sales**

Positive impact from currencies

#### Other revenue

Growth in royalties received from partners

#### **Cost of goods sold**

Unfavorable mix of sales

#### **R&D** expenses

Lower LCM programs & phasing of trials

#### SG&A expenses

Growth and post-pandemic investment, offset by efficiencies



### Cash flow and net debt

€ millions	H1 2022	H1 2021	Change
Opening Net Debt	(126.4)	(525.3)	398.8
Free cash flow	339.0	289.1	49.9
Dividend	(100.2)	(83.1)	(17.1)
Net investments	(101.9)	8.8	(110.7)
Other (share buyback, FX, discontinued)	(12.8)	(26.1)	13.3
Change in net cash	124.1	188.7	(64.6)
Closing Net Debt	(2.3)	(336.5)	334.2

- Strong free cash flow: growing by 17%
- Fully deleveraged balance sheet: closing net debt of €2 million
- Significant firepower for external innovation: €2.2 billion¹



## FY 2022 guidance

Upgraded expectations for total sales and core operating margin



**Total-sales growth** 

greater than 7.0% at constant exchange rates



**Core operating margin** 

greater than 36.0% of total sales



**Guidance** assumptions

Expected favorable impact of around 5% from currencies based average level of exchange rates in June 2022

Excludes any potential impact of incremental investments from external-innovation transactions

Closing of Epizyme acquisition in Q3 2022

Increasing adverse impact from competitive activity for Somatuline in Europe and the U.S.



### Conclusion

#### Successfully executing on our strategy



# Delivering strong results

Top-line growth and expanded core operating margin

Financial guidance upgraded

Strong progress on the four strategic pillars



# Advancing pipeline: key milestones

Encouraging developments for palovarotene

Significant lifecycle-management opportunities

Increasing number of milestones to come



# Focusing on external innovation

Significant and growing firepower

Epizyme: focus on fast integration preparation

Momentum for further external-innovation transactions



## **Appendix**





## A strong and expanding global footprint

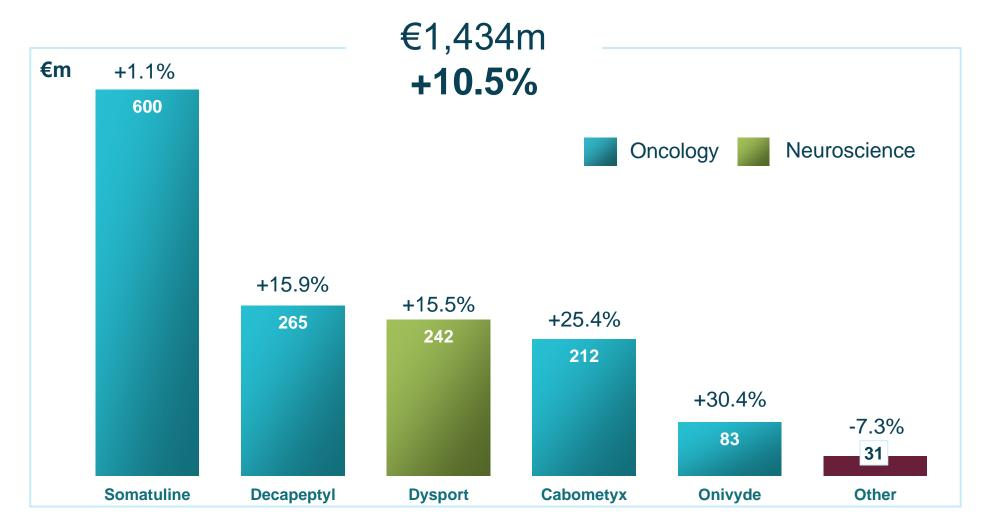


**30+ countries** with Ipsen presence

**100+ countries** where Ipsen medicines are marketed

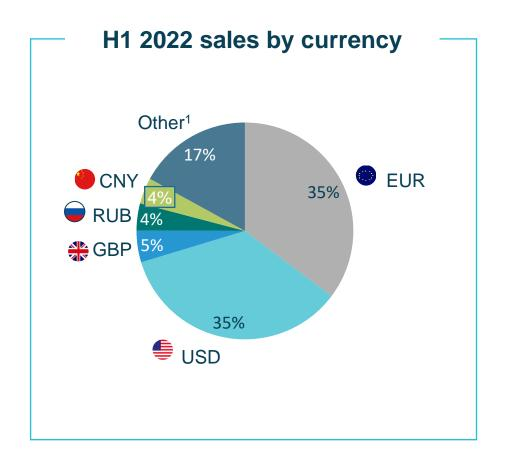


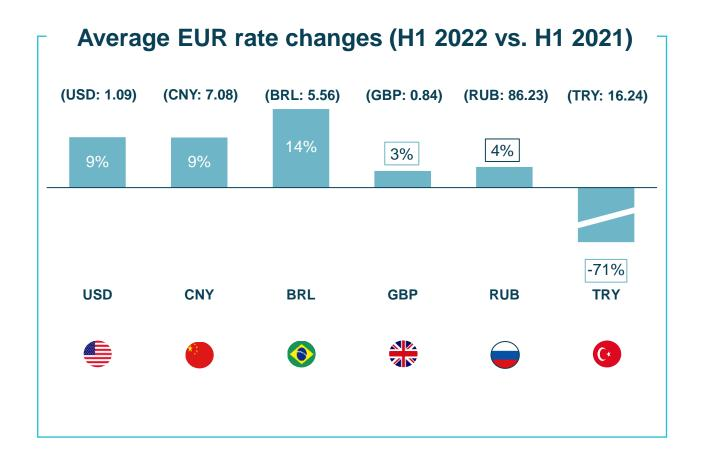
## H1 2022 total sales and growth rates by medicine





## H1 2022 total sales: favorable impact of FX rates +4.7%







## Core operating income to consolidated net profit

	H1 2022 €m	H1 2021 €m	% change
Core Operating Income	568.0	466.3	+21.8%
Amortization of intangible assets	(46.6)	(39.5)	+18.0%
Restructuring and other operating income/(expense)	(10.2)	(27.2)	-62.5%
IFRS Operating Income	511.2	399.7	+27.9%
Net financing expenses	(9.5)	(11.3)	-16.5%
Other financial income	(10.4)	0.1	n/m
Income taxes and other	(109.1)	(95.1)	+14.7%
Net profit/(loss) from discontinued operations	12.1	10.0	+21.0%
IFRS Consolidated Net Profit	394.3	303.3	+30.0%



## Oncology

## Key ongoing clinical-trial highlights

Trial	Population	Patients	Design	Endpoints	Status
Cabometyx CONTACT-01 Phase III NCT04471428	2L NSCLC	366	Docetaxel or Cabometyx + atezolizumab	Primary: OS Secondary: PFS, ORR, DoR	Data anticipated H2 2022
Cabometyx CONTACT-02 Phase III NCT04446117	2L CRPC	580	Second novel hormonal therapy (abiraterone and prednisone or enzalutamide) or Cabometyx + atezolizumab	Primary: OS, PFS Additional endpoints: ORR, prostate-specific antigen response rate and duration of response	Data anticipated 2023
Onivyde NAPOLI-3 Phase III NCT04083235	1L PDAC	750	Nab-paclitaxel + gemcitabine or Onivyde + 5-FU/LV + oxaliplatin	Primary: OS Secondary: PFS, ORR, safety	Data anticipated H2 2022
Cabometyx Phase Ib NCT03170960	Solid tumors	1,732	Cabometyx + atezolizumab	Primary: maximum tolerated dose / recommended dose, ORR Secondary: safety	Active



## **Rare Disease**

## Key ongoing clinical-trial highlights

Trial	Population	Patients	Design	Endpoints	Status
Palovarotene MOVE Phase III NCT03312634	FOP (chronic)	107	Palovarotene - 5mg QD and upon flare-up, 20mg QD for 28 days, followed by 10mg for 56 days	Primary: annualized change in new HO volume Secondary: subjects with new HO, number of body regions with HO, subjects with flare-ups, rate of flare-ups, safety	Regulatory decisions anticipated: U.S H2 2002 E.U 2023
IPN60130 FALKON Phase II NCT05039515	FOP (chronic)	~90	Placebo or two dosing regimens of IPN60130	Primary: annualized change in new HO volume and safety Secondary: change in HO volume in new HO lesions, number of new HO lesions, rate and number of flare-up days, number of body regions with HO, pain intensity	First patient commenced dosing Q1 2022
Elafibranor ELATIVE Phase III NCT04526665	2L PBC	161	Placebo or elafibranor	Response to treatment defined as ALP < 1.67 x ULN and total bilirubin ≤ ULN and ALP decrease ≥ 15 percent	Recruitment completed  Data anticipated 2023



### **Neuroscience**

## Key ongoing clinical-trial highlights

Trial	Population	Patients	Design	Endpoints	Status
Mesdopetam Phase IIb NCT04435431	Levodopa-induced dyskinesia in Parkinson's disease	140	Mesdopetam or placebo	Change in average daily hours of ON-time <sup>1</sup> without troublesome dyskinesia	Data anticipated H2 2022
IPN59011 Ax LONG-SET Phase I/II NCT04736745	Moderate to severe upper facial lines	424	Dose escalation and dose finding versus Dysport or placebo	Primary: Safety Secondary: Efficacy	Recruiting
IPN10200 Ax LANTIC Phase I/II NCT04821089	Moderate to severe upper facial lines	424	Dose escalation and dose finding versus Dysport or placebo	Primary: Safety Secondary: Efficacy	Recruiting
IPN10200 Tx LANTIMA Phase I/II NCT04752774	Adult patients with upper limb spasticity	209	Dose escalation and dose finding versus Dysport or placebo	Primary: Safety Secondary: Efficacy	Recruiting









## **Craig MARKS**

**Vice President, Investor Relations** 

+44 7564 349 193 craig.marks@ipsen.com



## **Adrien DUPIN DE SAINT-CYR**

**Investor Relations Manager** 

+33 6 64 26 17 49 adrien.dupin.de.saint.cyr@ipsen.com



## Follow us www.ipsen.com









